

La Frontera de Tamaulipas y Texas ¿Quienes Somos?

Simposium para Ingenieros Industriales Instituto Tecnológico de Nuevo Laredo



17 de abril de 2015



Border Economic and Enterprise Development

Who are we?





We are at the center of influence of a Binational, Bicultural and Bilingual region.

We are the leaders in international trade in the Western Hemisphere.

We have accessible energy generation and processing capacity and potential in two countries.

We are a natural laboratory for economic development for two countries.

Source: Binational Center: Eagle Ford –Cuenca Burgos Community Program. TAMIU.





RESEARCH EDUCATION LEADERSHIP

Source: Binational Center: Eagle Ford –Cuenca Burgos Community Program. TAMIU.

Center of Influence





Regional Value/Trade (2013)

- Total U.S. Int'l Trade: \$ 3.97 Trillion
- Regional Ports: \$533.32 Billion
- 13% comes through this region

Port Data:

Population (2010)

\$280.03 billion – Laredo \$253.29 billion – Houston (236,086)
(2,096,798)

Laredo's trade increased 10.61%
 from 2013 to 2014 – we went from #3 to #2

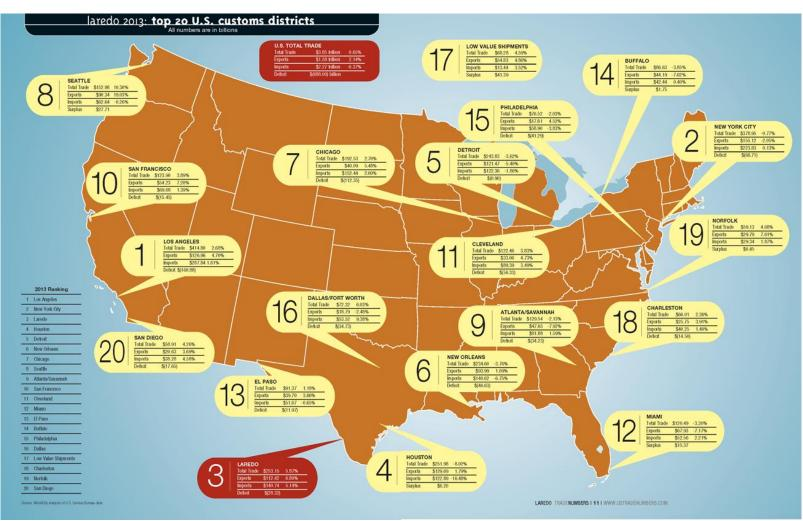
Source: Binational Center: Eagle Ford –Cuenca Burgos Community Program. TAMIU.





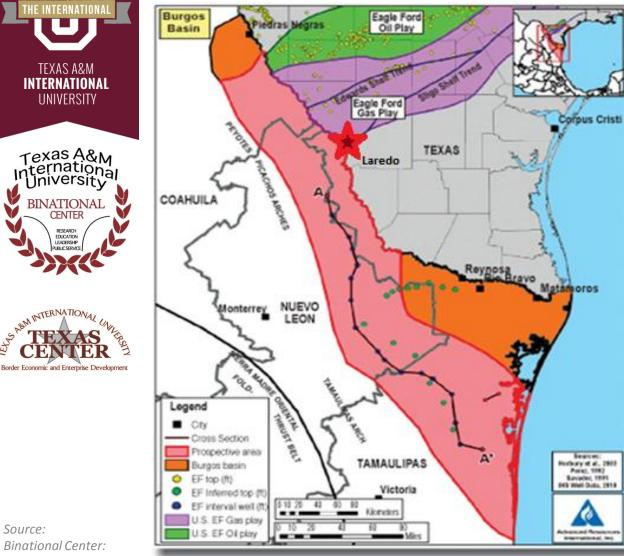
Source: Binational Center: Eagle Ford –Cuenca Burgos Community Program. TAMIU.

USA Custom Districts/Ports (2013)



WorldCity - Laredo Trade Numbers

Regional Value/Energy & Industry



Energy industry:

Eagle Ford Shale (US)

Cuenca de Burgos (Mexico)

Maguiladora and industrial production:

Laredo/Nuevo Laredo McAllen-RGV/Reynosa **Brownsville/Matamoros**

Source: **Binational Center:** Eagle Ford –Cuenca **Burgos Community** Program. TAMIU.

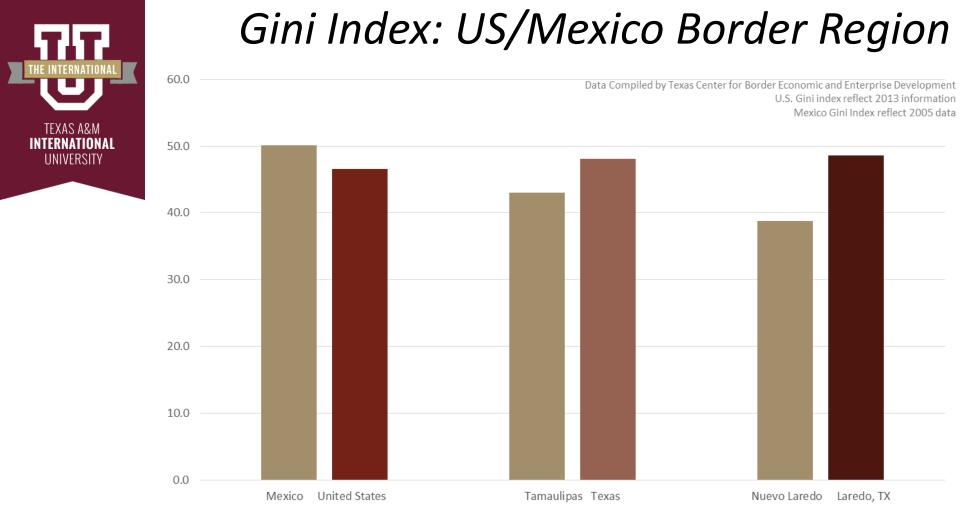
TEXAS A&M

UNIVERSITY

Iniversit

BINATIONAL

CENTER RESEARCH EDUCATION LEADERSHIP



Source: http://www.coneval.gob.mx/Medicion/Paginas/Mapas-de-desigualdad-2000-2005-en.aspx U.S. Census' Historical Income Tables: Income Inequality - http://www.census.gov/hhes/www/income/data/historical/inequality/ Souce: Pediacities, http://www.pediaciti

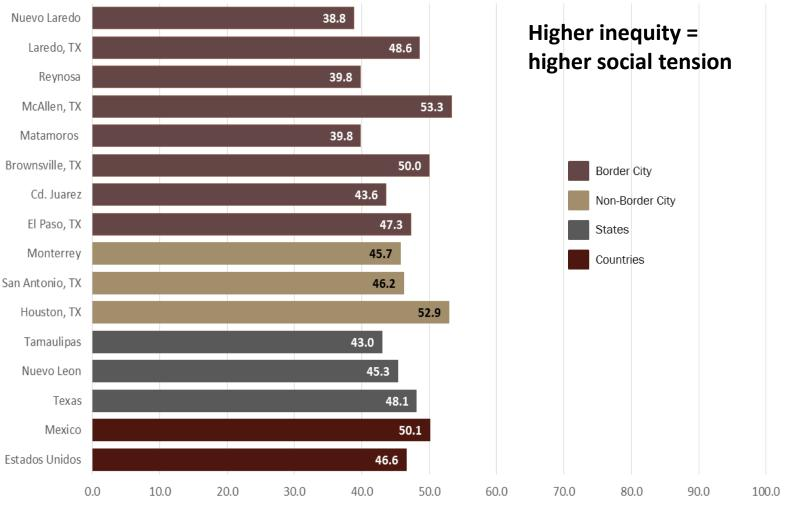
Source: Texas Center for Border Economic and Enterprise Development. TAMIU.

Measuring inequality: 0=Perfect equality 100=Perfect Inequality

THE INTERNATIONAL TEXAS A&M INTERNATIONAL UNIVERSITY TEXAS A&M INTERNATIONAL UNIVERSITY BINATIONAL CENTER BINATIONAL CENTER



Gini Index: Tamaulipas and Texas



Data Compiled by Texas Center for Border Economic and Enterprise Development Souce: Pediacities Gini Index 2013

Source: U.S. Census' Historical Income Tables: Income Inequality 2013 Mapas de Desigualdad 2000-2005 Coneval

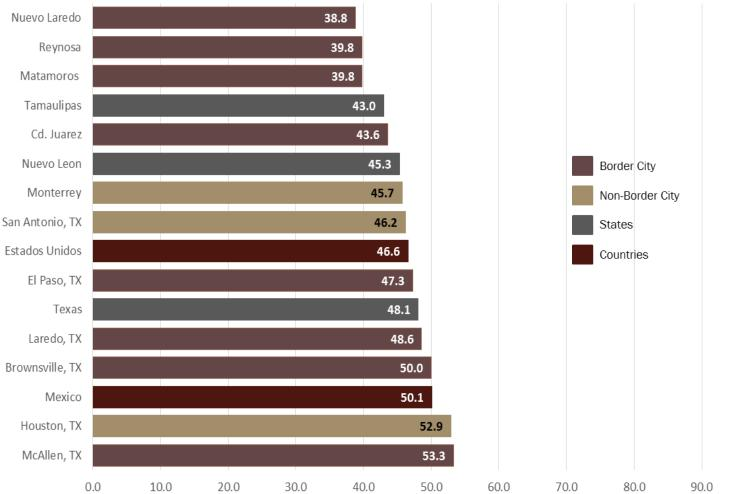
Measuring inequality: 0=Perfect equality 100=Perfect Inequality

Source: Texas Center for Border Economic and Enterprise Development. TAMIU.

Gini Index: US, Texas and Selected Cities



HE INTERNATIONA



Data Compiled by Texas Center for Border Economic and Enterprise Development Souce: Pediacities Gini Index 2013 Source: U.S. Census' Historical Income Tables: Income Inequality 2013 Mapas de Desigualdad 2000-2005 Coneval

100.0

Measuring inequality: 0=Perfect equality 100=Perfect Inequality

Source: Texas Center for Border Economic and Enterprise Development. TAMIU.

Border Economic and Enterprise Development







Source: Binational Center: Eagle Ford –Cuenca Burgos Community Program. TAMIU.

Conflict and Commerce

USA Ranks 97 of 162 nations in Global Peace Index*

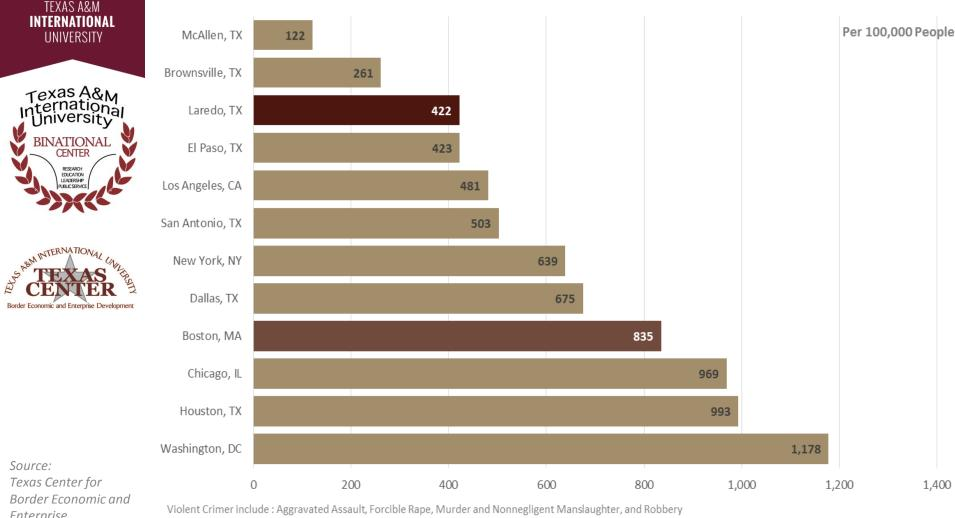
US Top Ten Trade Partners

- # 1 Mexico 135 of 162
- # 2 China 101 of 162
- # 3 Malaysia 29 of 162
- # 4 Japan 6 of 162
- # 5 Thailand 120 of 162
- # 6 Nicaragua 64 of 162
- # 7 United Kingdom ... 43 of 162
- # 8 Germany 16 of 162
- # 9 Canada 8 of 162
- #10 Taiwan 27 of 162

*Vision of Humanity.org

National Crime Rates

2012 Uniform Crime Report - Violent Crime Totals



Source: http://www.ucrdatatool.gov/index.cfm Compiled by the Texas Center for Border Economic and Enterprise Development.

DISCOVER THE INTERNATIONAL YOU!

HE INTERNATIONA

RESEARCH

LEADERSHI

Source:

Enterprise

Development. TAMIU.



1.11

1.11

.....



BINATIONA

CENTER

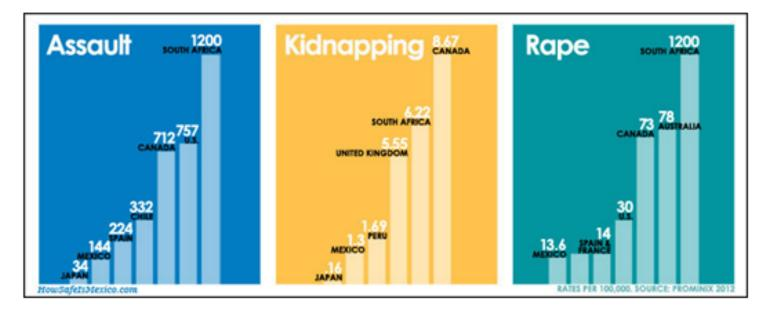
EADERSH

Mexico has very low violent crime rates.

The U.S. Assault rate is 5 times higher than Mexico's. Mexico's violent crime rates for Assault, Kidnapping and Rape are substantially lower than Canada's and yet the U.S. State Department issues no such warnings for Canada. The rate for Rape in the U.S. is more than double the rate in Mexico. The numbers in the charts below have been adjusted for unreported crime from the respected 2012 Prominix report and are the most accurate statistics available on this subject.

How safe is Mexico?

Unless you are involved in the drug trade, you are statistically safer in Mexico than anywhere else in North America. Even though the U.S. murder rate of 4 per 100,000 is lower than Mexico's, tourists and visitors are statistically safer in Mexico and much less likely to be a victim of violent crime than in the U.S., Canada and many other countries regarded as safe.



http://howsafeismexico.com /global_crime_rates.html

While the infamous cartel crimes in Mexico are disturbing, the rate of violent crimes in Mexico is still lower than the rates in many countries thought of as "safe." COMPARE TRAVEL DE STINATION 8 >



TEXAS A&M INTERNATIONAL UNIVERSITY





Sources:

* Mayor Pete Saenz "State of the City of Laredo address", March 18, 2015.

** Nuevo Laredo Custom Brokers Association.

Undisputed facts. What are we proud of?

Laredo, Texas*:

- #1 Land port in the U.S. and Western Hemisphere
- #3 Customs District in the U.S. (2013)
- #7 Cargo airport in the U.S.

Nuevo Laredo, Mexico**:

- #1 land port and customs district of Mexico (trucks and rail cars).
- 343 National Custom Brokers operate in the city (217 local and 126 from other cities, out of a total of 829 Custom Brokers in all Mexico).
- 22.64% of all Mexican global trade operations cross through Nuevo Laredo (77.36% crosses through the other 48 Mexican ports combined).
- 42.41% of all U.S.-Mexico trade operations cross through Nuevo Laredo (57.59% crosses through the other 56 border ports combined).
- Tamaulipas-Texas Border has 17 border crossings.



Texas A&M International University BINATIONAL CENTER RESERVE



Sources:

* Mayor Pete Saenz "State of the City of Laredo address", March 18, 2015.

Texas Center for Border Economic and Enterprise Development. TAMIU.

Border Statistics

Laredo, Texas:

- 3.0% annual job growth rate
- 4.6% unemployment rate
- 28.5% reduction in crime since 2009

Laredo, Texas + Nuevo Laredo, Mexico:

- Combined population (2010): 620,119
- 12,000 daily commercial truck crossings
- 26,000 daily non-commercial vehicle crossings
- 1,800 daily rail car crossings
- 17,000 daily pedestrian crossings
- 100+ daily crossings of tourist buses



For more information please contact:

Maria Eugenia Calderon-Porter Asst. Vice President of Office of Global Initiatives Director of the Binational Center Laredo, Texas Telephone: (956) 326-2834 Email: <u>mcalderon@tamiu.edu</u> www.tamiu.edu/binationalcenter



Dr. Federico Schaffler

Director of the Texas Center for Border Economic and Enterprise Development Laredo, Texas Telephone: (956) 326-2520 Email: wfschaffler@tamiu.edu http://texascenter.tamiu.edu

Border Economic and Enterprise Development