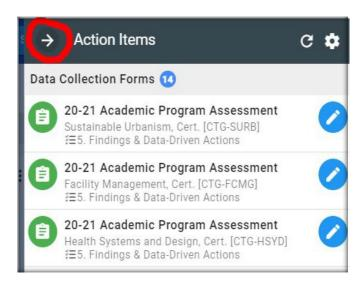
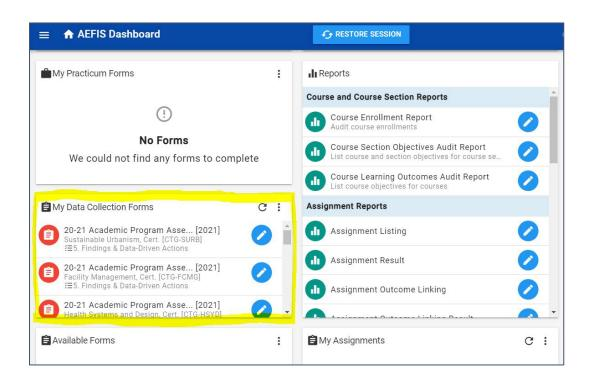
How to Access Past Assessment Forms

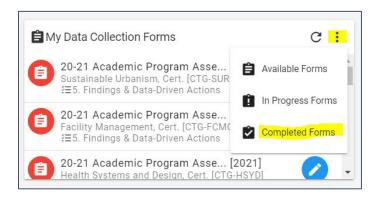
- 1. Log in to HelioCampus (formerly AEFIS) with your NetID and password (https://tamiu.aefis.net).
- 2. Close the Action Items list by clicking the right-pointing arrow OR click anywhere in the greyedout area outside the Action Items list.



3. On the dashboard, locate the square widget labeled My Data Collection Forms.



4. Click the three vertical dots at the top right of the widget and select *Completed Forms*.



5. The resulting list includes all previous assessment forms that were submitted through the end of their respective workflows.